

FLUMAL

AQUARIUMS DESIGNED FOR LIVING





THE ULTIMATE RANGE



tranquil water
natural textures
exotic colours
lush foliage
shimmering light...

transform your living space with a glowing, breathing jewel

by Fluval

FLUAL THE ULTIMATE RANGE

of Profile to the small, but incredibly stylish, Chi, the Fluval range of aquariums and co-ordinating furniture brings together everything you need to create a beautiful living feature in your home or office.

Contents

Large aquariums:

ROMA	6, 7
VICENZA	8
VENEZIA	9
PROFILE	10
Choosing the right location	11
Products included	12
Room Planner	14, 15

Nano aquariums:

CHI	18, 19
EDGE	20, 21
SPEC	22
Designer stands for nano aquariums	23

Large features

to make a bold, beautiful statement

Roma



Vicenza







Venezia

Profile

Nano aquariums

small but totally stylish, perfect in limited space

Edge





Photograph courtesy of: George Farmer, UKAPS. @TheAquascaper





think bold

with Roma, Vicenza, Venezia or Profile

Creating a bold, beautiful impression with Fluval is easy. Co-ordinating furniture in a choice of finishes is available with every aquarium and the total look has been designed to blend with today's modern interiors.

Every aquarium is fully equipped with high-spec products making it easy to create ideal conditions to support a living ecosystem. Setting up your new aquarium can also be an enjoyably creative experience, with some stunning results...



Fish stocking levels for large aquariums

Stocking levels indicated for Roma, Vicenza, Venezia and Profile are based on 1cm of tropical fish per 2 litres of water OR 1cm of coldwater fish per 3 litres of water. Measurements are calculated on body length, excluding tail fins. Recommendations are based on actual water volume allowing for gravel, etc.



The **Fluval Roma** is a rectangular aquarium designed on clean, simple lines to bring sophistication to modern home decor.

With a choice of four sizes, each with co-ordinating furniture and a choice of two finishes, the Fluval Roma Collection has something for everyone.

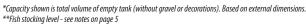
Roma Cabinets


Fluval Roma aquarium cabinets are specially designed to completely co-ordinate with the equivalent Fluval Roma aquarium and are available in a choice of 2 finishes, Oak (with black inset) or Black (with silver inset) to match the colour scheme of your choice. Each cabinet has two doors with matching handles and one internal shelf. The Roma 240 cabinet also features a drilled top to accommodate external filter connections through the aquarium base.



clean lines, tailored design

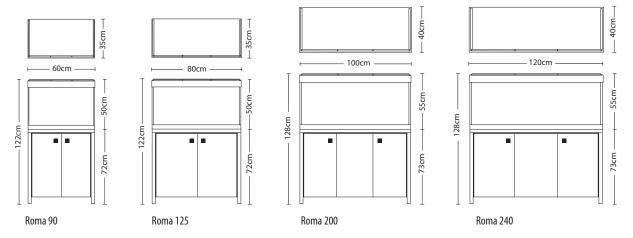
Roma			OAK	BLACK				
MODEL NO.	CAPACITY* (LITRES)	AQUARIUM CODE NO.	CABINET CODE NO.	CABINET CODE NO.	AQUARIUM DIMENSIONS W x D x H (cm)	CABINET DIMENSIONS W x D x H (cm)	FISH STO LEVEL tropical	CKING** coldwater
Roma 90	90	15405	15535	15539	60 x 35 x 50	60 x 35 x 72	38cm	25cm
Roma 125	125	15415	15536	15540	80 x 35 x 50	80 x 35 x 72	50cm	33cm
Roma 200	200	15425	15537	15541	100 x 40 x 55	100 x 40 x 73	80cm	53cm
Roma 240	240	15436	15538	15542	120 x 40 x 55	120 x 40 x 73	96cm	64cm





Optional decor strips to match cabinet colours are included with every aquarium

DIMENSIONS







With its graceful curves, the Fluval Vicenza bow-fronted aquarium adds a new dimension to flat walls. With a choice of two sizes, the Vicenza brings designer style to the craft of home aquatics.

Corners are sometimes neglected areas but with the Fluval Venezia these spaces glow and come to life with light, movement and colour making a bold, beautiful impression.

Vicenza and Venezia Cabinets

Matching cabinets for the Vicenza and Venezia aquariums are available in a modern oak finish. Each is designed to co-ordinate completely with the shape of the aquarium and provides a complete streamlined solution for the modern home.

All cabinets feature stylish high gloss handles, a drilled top for hidden filter connections and an internal shelf - the ideal place to keep all your fishkeeping sundries.





curves are back

Vicenza			OAK CABINET				
MODEL NO.	CAPACITY* (LITRES)	AQUARIUM CODE NO.	CABINET CODE NO.	AQUARIUM DIMENSIONS W x D x H (cm)	CABINET DIMENSIONS W x D x H (cm)	FISH STO LEVEL tropical	OCKING**
Vicenza 180	180	15315	15316	92 x 41 x 55	92 x 41 x 70	38cm	25cm
Vicenza 260	260	15335	15336	121 x 46 x 64	121 x 46 x 70	50cm	33cm

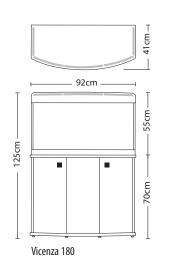
Venezia			OAK CABINET				
MODEL NO.	CAPACITY* (LITRES)	AQUARIUM CODE NO.	CABINET CODE NO.	AQUARIUM DIMENSIONS W x D x H (cm)	CABINET DIMENSIONS W x D x H (cm)	FISH STO LEVEL tropical	CKING**
Venezia 190	190	15355	15356	98 x 70 x 60	98 x 70 x 70	80cm	53cm

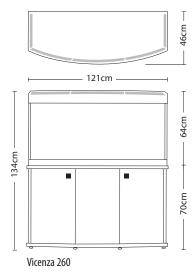
^{*} Capacity shown is total volume of empty tank (without gravel or decorations). Based on external dimensions.
** Fish stocking level - see notes on page 5

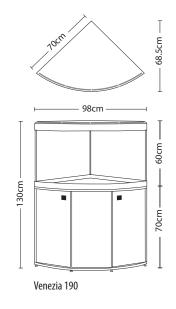


Optional decor strips are

DIMENSIONS









Fluval Profile is a stunning masterpiece of quality and design. The aquarium, canopy and cabinet are integrated into one complete, uniquely styled unit which makes a magnificent feature in any home or office space.

Together with its flush side-opening doors, aluminium profiling and internal filter connections, the finished look is

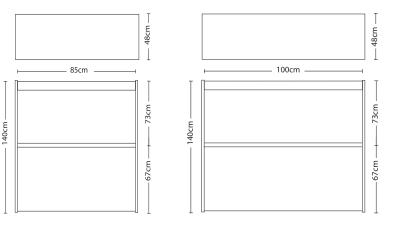
aesthetically clean and sharp. This extra deep aquarium also provides the experienced enthusiast with the opportunity to create a truly spectacular display. Fluval Profile is available in two sizes in either a stainless steel or textured black finish and includes distinctive aluminium profiling to canopy, aquarium base and corner posts.

Profile		TEXTURE	D BLACK	STAINLES	S STEEL				
MODEL NO.	CAPACITY* (LITRES)	AQUARIUM CODE NO.	CABINET CODE NO.	AQUARIUM CODE NO.	CABINET CODE NO.	AQUARIUM *** DIMENSIONS W x D x H (cm)	CABINET DIMENSIONS W x D x H (cm)	FISH STO LEVEL tropical	OCKING** coldwater
Profile 850	232	15831	15832	15387	15388	85 x 48 x 73	85 x 48 x 67	85cm	60cm
Profile 1000	275	15481	15482	15847	15848	100 x 48 x 73	100 x 48 x 67	90cm	65cm

^{*} Capacity shown is total volume of empty tank (without gravel or decorations). Based on external dimensions.

** Fish stocking level - see notes on page 5.

DIMENSIONS



Profile 850 Profile 1000

^{***}Add an extra 4cm to the total aquarium width and depth measurements to allow for aluminium profiling.



The right location

Deciding where your aquarium is going to live is an important decision and deserves some preparation and thought. Once the tank is fully set up with water and decorations it cannot be moved. The only alternative is to completely empty and dismantle it to start again in a new location - definitely NOT a good start to your new aquatic hobby! Choosing the right place also depends on various factors which may have undesirable effects on the aquarium conditions. Radiators, sunny windows, fireplaces and other sources of heat should be avoided. TV's, speakers, hi-fi and any other sources of sound and vibration should be sited away from the aquarium as this will cause distress to the fish.

Location

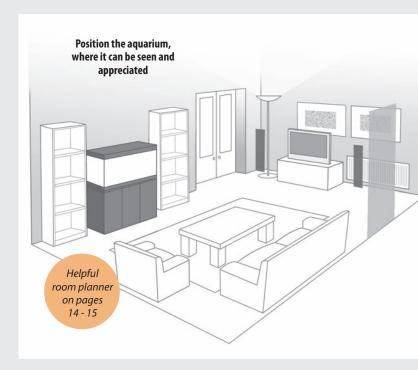
Study, dining room, living room, kitchen, entrance hall and office - wherever its final position you can be sure that your aquarium will attract interest from visitors and children. Be careful if you are considering using a conservatory - areas with temperature fluctuations are inadvisable. Don't hide it behind other furniture either - it deserves to be seen in pride of place. Use the room planner on pages 14 - 15 to help work out a good position. You may want to change the existing furniture arrangement to accomodate it too.

Power

Items of electrical equipment need access to mains power, so bear this in mind when choosing a site. Make sure you can reach the socket easily. Don't position too close to other electrical appliances where water spills may cause serious damage or safety hazards.

Weight

Water is extremely heavy - around 1 kilo per litre. Even the smallest Roma aquarium holds 90 litres - around 14 stones - and that's before adding any gravel or rocks! Always use the specially constructed aguarium cabinet and give some thought to the flooring too - is it strong enough to support the combined weight of a filled aquarium and cabinet?



Choose a position for the aquarium that is:-


CLOSE TO A PLUG SOCKET



AWAY FROM DIRECT SUNLIGHT



AWAY FROM DRAUGHTS





AWAY FROM DIRECT SOURCES OF HEAT



AWAY FROM COMPUTER EQUIPMENT AND OTHER ELECTRICAL APPLIANCES WHICH MAY BE SERIOUSLY DAMAGED BY WATER SPILLAGES



AWAY FROM TV's, HI-FI EQUIPMENT AND ANY SOURCES OF SOUND AND VIBRATION



Products included

Each Fluval aquarium set contains a selection of the world's best selling aquarium products:-

1 Fluval U Filters

(included with Roma 90/125/200)

Discreet, but powerful, the Fluval U Filter combines mechanical, biological and chemical filtration within a fully submersible unit. Operates quietly and effectively, removing both solid and liquid wastes. Simple to install and maintain.

2 Fluval External Filters

(included with Roma 240, Vicenza 180/260, Venezia190 and Profile 850/1000) The Fluval external filter is powerful and reliable. Its multi-stage system allows pro-active control of water characteristics. Operates outside the aquarium where it is easy to access for cleaning and maintenance.

3 Fluval M Heater

The Fluval M-Series Heater is designed to blend into the natural look of the aquarium with a specially coated glass casing reflecting the colours and shapes around it. Rigorous safety and quality tests ensure this high quality heater is safe and reliable.

4 Fluval E Heater

The Fluval E-Series Heater is simply the most advanced heater available. Equipped with an advanced microprocessor monitoring system with dual temperature sensors, the E-Series uses VueTech technology to deliver peace of mind by continuously displaying real time water temperature.

5 Glo Fluorescent Aquarium Lamps

Specially designed aquarium lighting. GLOT8 fluorescent lighting provides essential light stimulation to fish and plants.

GLOT5 super high output lamps create a stunning display.

6 Marina LCD Digital Thermometer

An accurate, easy-to-read LCD display.

7 Fluval Aquarium Care Guide

Essential guide for setting up and looking after an aguarium.

8 Food and Water Treatments:-

Nutrafin Agua Plus

Nutrafin Aqua Plus neutralises the chlorine and chloramine in tap water to make it safe for fish to live in. It also contains a pure herbal extract, known to be calming to fish.

Nutrafin Cycle

Nutrafin Cycle is a super concentrated formula of beneficial bacteria which, when added regularly, helps to quickly 'mature' the water conditions for the introduction of fish.

Nutrafin Max Tropical Fish Food

Quality food providing a balanced diet for tropical fish which also helps to enhance their vibrant colours. Nutrafin Max is formulated to provide precisely the right amount of phosphorus which helps to control algae and reduces the amount of fish wastes.



1 Fluval U Filters

4 Fluval E Heater



8 Food and Water Treatments

Roma Vicenza Venezia Profile **Specifications**

		90	Ron 125	na 200	240	Vice	nza 260	Venezia 190	Pro 850	file 1000
	High quality glass construction	•	•	•	•	•	•	•	•	•
W	Co-ordinating black base	•	•	•	•	•	•	•		
AQUARIUM	Filter connections through aquarium base (a)				•	•	•	•	•	•
AQ	Black silicone edges	•	•	•	•	•	•	•		
	Aluminium profiling with matching base (b)								•	•
	Black finish	•	•	•	•	•	•	•		
	Choice of trim colour (c)	•	•	•	•	•	•	•		
CANOPY	Aluminium profiling with trim to match cabinet								•	•
ਰ	Multi panel for easy access (d)	•	•	•	•	•	•	•	•	•
	Programmable light timer (e)					•	•	•		
	Scored cutout for wiring (f)	•	•	•	•	•	•	•	•	•
	Co-ordinating cabinet	•	•	•	•	•	•	•		
—	Matching cabinet with aluminium profiling								•	•
CABINET	Doors with matching handles	•	•	•	•					
ಕ	Drilled top for hidden filter connections				•	•	•	•	•	•
	Adjustable levelling feet	•	•	•	•	•	•			
	Internal shelving	•	•	•	•	•	•	•	•	•
	Push release front door opening					•	•	•		
	Push release side door opening								•	•
	1 x Fluval U2 Underwater Filter	•								
3	1 x Fluval U3 Underwater Filter		•							
PRODUCTS	1 x Fluval U4 Underwater Filter			•						
Ŧ	1 x Fluval 206 External Filter					•		•	•	
	1 x Fluval 306 External Filter				•		•			•
	1 x Fluval M100W Heater	•								
	1 x Fluval M150W Heater		•							
	1 x Fluval M200W Heater			•		•		•		
	1 x Fluval M300W Heater				•		•			
	1 x Fluval E300W Heater								•	•
	2 x T8 15W Light Bulbs	•								
	2 x T8 20W Light Bulbs		•							
	2 x T8 30W Light Bulbs			•						
	2 x T8 40W Light Bulbs				•					
	2 x T5 24W Light Bulbs					•		•		
	2 x T5 39W Light Bulbs						•			
	4 x T5 24W Light Bulbs								•	
	4 x T5 39W Light Bulbs									•
	Nutrafin Tropical Flake Fish Food	•	•	•	•	•	•	•	•	•
	Nutrafin Aqua Plus Water Conditioner	•	•	•	•	•	•	•	•	•
	Nutrafin Cycle Biological Supplement	•	•	•	•	•	•	•	•	•
	Marina Digital Thermometer	•	•	•	•					
	Fluval Aquarium Care Guide	•	•	•	•	•	•	•	•	•





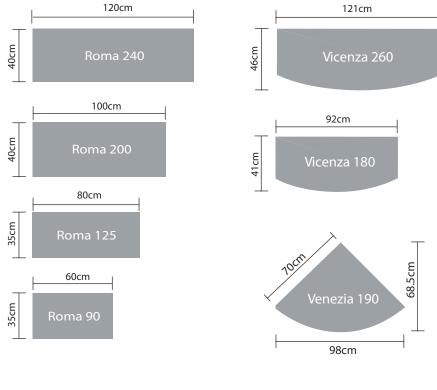
Room Planner


The graph opposite will help you to plan the location of your aquarium. The plan drawings on this page are drawn to the same scale as the graph (one small square = 10 cm) so you can work out how everything fits.

Note the overall dimensions of the room and indicate the sizes and positions of principal features including chimney breasts, alcoves, doors, windows, plug sockets and sloping ceilings and any other features which may affect the positioning of the aquarium unit.

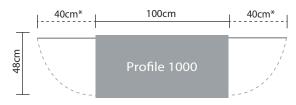
Use tracing paper to outline the shape of the desired aquarium unit then lay over the graph, in the area where you plan to put the aquarium.

Refer to the model's relevant pages for the combined aquarium and cabinet height.





*Allow 40cm each side for side opening doors




*Allow 40cm each side for side opening doors











One large square = 1 metre (100cm) One small square = 10 cm (100mm)





with Chi, Edge and Spec

Easy to look after, with low operating costs and minimum space required, the Fluval range of nano aquariums brings the underwater world into your home without the need for large tanks or expensive equipment.

Small enough to fit on a desk and styled for maximum visual effect, each aquarium is fully equipped to create a unique environment for a small number of fish, shrimps or exotic plants.



Fish stocking levels for nano aquariums

Care should be taken to avoid overstocking when selecting fish for a nano aquarium. Allow 1cm bodylength of fish (excluding the tail) to every 3 litres of water. Fish are usually sold as juveniles so allow some extra space for fish to grow. Bear in mind also that many miniature fish species must be kept in shoals of at least 4 or 5 individuals in order to thrive. Always consult your aquatic retailer for help and advice.





With striking artistic simplicity, Fluval Chi makes a stunning aquatic feature. Chi is versatile and manageable too and provides a stylish habitat for some fascinating miniature fish species.

As with all Fluval nano aquariums, Chi is easy to set up and maintain and, with a beautiful range of accessories and decorative features to choose from, allows you to create an individual

look to suit your mood or surroundings.

beautiful simplicity

Inspired by ancient Chinese culture, Chi (pronounced 'tchee'), describes the life force of living things and symbolises the positive effects of energy. The flowing water of Fluval Chi is believed to encourage Feng Shui, bringing prosperity and good luck to your home.





Fluval Chi comes with everything needed to start a new aquarium* and features include:

Filtration System

An easy to use, low maintenance filtration system.

LED Lighting System

11 powerful LED lamps provide brilliant plant or decor illumination.

Plant Basket

The plant basket can be filled with Fluval Chi decor pieces or natural plants to complement the Fluval Chi surroundings.

Pebble Basket

The decor tray holds either the pebble basket or additional decor pieces (available separately), which soften the sound of the trickling water.

Media Access

Easy access media cover ensures routine maintenance is quick and simple.

*Gravel, fish and decorations not included

Chi

MODEL	CAPACITY* (LITRES)	AQUARIUM CODE NO.	OVERALL DIMENSIONS W x D x H (cm)	FISH STO tropical	CKING LEVEL** coldwater
Chi 19	19	10506	25.4 x 25.4 x 31.25	6cm	6cm
Chi 25	25	10508	25.4 x 25.4 x 40.6	8cm	8cm

^{*} Capacity shown is total volume of empty tank (without gravel or decorations). Based on external dimensions. ** Recommended maximum fish stocking level - see notes on page 17.









Photograph courtesy of: George Farmer, UKAPS. @TheAquascaper

Fluval Edge brings an exciting new look to aquatics, combining the most modern aquarium design with the beauty of nature.

This stylish little aquarium is designed to be filled to the top, leaving no visible water line. The result is a versatile feature which can be viewed from many levels, including from above, making it ideal to display on low table surfaces.

Note: Remember, water weighs 1kg per litre. Make sure your table can support the weight.



Fluval Edge comes with everything needed to start a new aquarium* and features include:

High visibility

6-sided glass aquarium with a sealed top which provides spectacular high definition viewing and reduces evaporation for less maintenance.

Style from any angle

Casing module contains and hides all the filtration equipment for a neat, sleek look.

Easy access for maintenance

Perforated, removeable cover dissipates lamp heat and provides easy access to the filter lift-out trays.

LED lighting system

Powerful, economical LED lighting system with a Deep Blue Night Light setting.

Healthy for fish

Hidden aperture allows oxygen exchange to keep fish healthy.

Modern colours

A choice of 3 colours: Gloss Black, Gloss White or Pewter (46 litre model is only available in gloss white or black).

*Gravel, fish and decorations not included

Edge

MODEL (LITRES)	CAPACITY*	AQUARIL	IM CODE I	١0.	OVERALL DIMENSIONS	FISH STOCKING LEVEL**		
(LIINLS)		BLACK	PEWTER	WHITE	W x D x H (cm)	tropical	coldwater	
Edge	23	15385	15386	15387	43 x 36.5 x 35	8cm	8cm	
Edge	46	15391		15392	43 x 36.5 x 70	16cm	16cm	

^{*} Capacity shown is total volume of empty tank (without gravel or decorations). Based on external dimensions.

** Recommended maximum fish stocking level - see notes on page 17.

Fluval Edge includes a powerful 3 stage filtration system: Powerful and easy to use the Edge filter with CycleGuard and 3 stage filtration helps to ensure clear water and a healthy environment.

- **Mechanical** Foam filter traps particles and debris
- 2 **Chemical** Carbon insert absorbs odours, discolorations and impurities
- 3 Biological BIOMAX insert expands biological capacity









The sleek design of **Fluval Spec** adds a touch of class to any modern home or office setting. Good looking, simple to set up and easy to run, Spec gives you a feature which looks equally stylish by day or night.

Fluval Spec is available in 2 sizes and 2 colours (Gloss White or Gloss Black). The larger (19 litre) model provides a slimline panoramic scene without needing lots of tabletop space.

Fluval Spec comes with everything needed to start a new aquarium*:

Design

A stylishly simple glass tank with frosted glass filter section.

Filtration

Oversized 3-stage filtration for ultra clean water and less maintenance.

LED lighting system

Powerful, economical LED lights provide brilliant plant and decor illumination.

10 litre model: The 10 litre Spec includes 31 powerful, high luminosity LED's, suitable for aquatic plants.

19 litre model: Provides 37 high luminosity LED's plus a Deep Blue Night Light setting for a stunning effect after dark which is not intrusive to fish.

*Gravel, fish and decorations not included



Fluval Spec includes an oversized 3 stage filtration system for reduced maintenance:



Mechanical Porous foam filter traps large particles and debris

Chemical Activated carbon absorbs odours, discolorations and impurities

Biological BIOMAX insert expands biological capacity

Spec

MODEL	CAPACITY * (LITRES)	AQUARIUM CODE NO. BLACK WHITE		AQUARIUM DIMENSIONS W x D x H (cm)	FISH STOO tropical	CKING LEVEL** coldwater
Spec	10	10515	10517	27.5 x 22.3 x 30	4cm	4cm
Spec	19	10516	10518	52 x 19 x 29.5	6cm	6cm

^{*} Capacity shown is total volume of empty tank (without gravel or decorations). Based on external dimensions.

** Recommended maximum fish stocking level - see notes on page 17.









Find us on Blog: www.fluvalblog.com Twitter: @fluvalaquatics Facebook: www.facebook.com/fluval